Living Without the Gift of Pain:

A Peer-led Educational Program for Preventing Diabetic Foot Ulcers

"God's greatest gift to mankind is pain. Insensitive feet have lost the warning signal that ordinarily brings a person to their doctor." - Paul Brand MD, orthopedic surgeon¹

BY MARIAM BOTROS DCH IIWCC

M. GAIL WOODBURY PHD BScPT

JANET KUHNKE BSN MS ET

Marc Despatis MD MSC FRCS

ANDREA MARTIN

Introduction

iabetic foot ulcers represent a significant medical and financial burden to the healthcare system. It is estimated that 15-20% of people with diabetes will develop a foot ulcer during their lifetime.²

Additionally, foot complications account for longer hospital stays than any other complication of diabetes.² Furthermore, diabetes is the most common cause of non-traumatic lower-limb amputation, occurring in approximately 20% of people with diabetic foot ulcers.³

Neuropathy and foot ulcers

Approximately 40-50% of people who have had diabetes for 10 years or more are affected by sensorimotor polyneuropathy.4 This condition causes decreased sensation, and is associated with an increased risk for complications such as diabetic foot ulcers and lower-limb amputation.5

Foot ulcers and educational programs

Education for people with diabetes regarding proper foot care, especially for those who are at high risk, may help prevent diabetic foot ulcers and amputations.6

> Education has been shown to improve people's foot care knowledge and behaviours, although more research is required to determine whether these improvements are sustained over the long term. In addition, the best type of educational format - with respect to effectiveness and sustainability has yet to be determined in this high-risk group.7

Self-management education and diabetes

There is a growing utilization of self-management education in chronic diseases in general and in diabetes specifically.8 The aim of self-management education is to increase individuals' self-confidence and foster their motivation to control their disease.

Empowerment is an essential cornerstone of the self-management educational model, as it allows participants to feel accepted

Mariam Botros,

Foot Specialist, Clinical Coordinator, Wound Healing Clinic, Women's College Hospital, Toronto, Ontario

> M. Gail Woodbury, Toronto, Ontario

> > Janet Kuhnke, Kingston, Ontario

Marc Despatis,

Vascular Surgeon, Centre Hospitalier Universitaire de Sherbrooke. Sherbrooke, Quebec

Andrea Martin,

Coordinator. Diabetes, Healthy Feet and You Project, CAWC, Toronto, Ontario

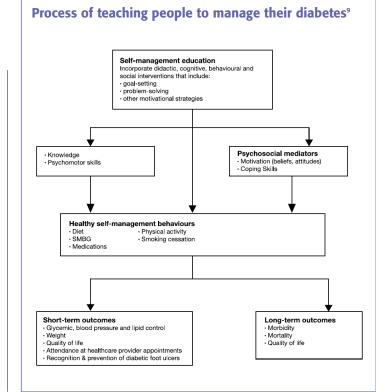




FIGURE 1

16

and explore further aspects of their disease management. In addition, self-management facilitates the active involvement of all parties (e.g. patients and healthcare professionals) in the education process.

Educational approaches that increase individuals' participation and collaboration in decision-making regarding their care have been shown to be more effective when face-to-face delivery, cognitive reframing teaching methods and practical application of the teaching lessons are involved. Figure 1 shows the steps involved in teaching people to self-manage their diabetes.⁹ Recognition and prevention of diabetic foot ulcers, as well as amputation prevention, are also important self-management issues.

Support systems that include family members and caregivers in self-management educational interventions have been found to be beneficial in improving patients' diabetes-related knowledge, as well as their ability to cope with the disease.^{10,11} Moreover, self-management education programs led by peer leaders and supported by health professionals foster self-care for people with chronic conditions such as diabetes. Indeed, these programs have demonstrated short-term improvements in patients' confidence to manage their chronic condition.¹⁰

Lay peer educators can enrich the delivery and depth of the self-management education by sharing their personal journeys and commitment to change with participants. They are able to empower and motivate participants because there are no boundaries between them (as there sometimes are between clinicians and patients) and they can relate to each other's stories and experiences. Peer-led programs are also an economical intervention that can provide a valuable link between people with diabetes and health-care professionals in the healthcare delivery system (Figure 2).¹⁰⁻¹²

According to a recent World Health Organization report, several randomized controlled trials have demonstrated improved glycemic control, quality of life and self-efficacy among patients with diabetes who take part in peer-led educational programs. Peer-led, face-to-face self-management programs have also demonstrated short-term improvements in participants' self-rated health, cognitive symptoms and diabetes self-management. Even so, more research is needed to determine the optimal program settings and types – specifically, how peer-support programs can be integrated into clinical and outreach services over the long term.^{11,13}

The strength of evidence varies across peer-led educational programs; at this time, no peer-led diabetes foot care program has been developed that specifically "Peer leaders are charged with rolling out the program in the community. I believe that the ripples created so far will create waves of awareness and reduce lower-limb and foot complications."

– Axel Rohrmann BSc Pod Med; PEP Talk healthcare practitioner and workshop leader

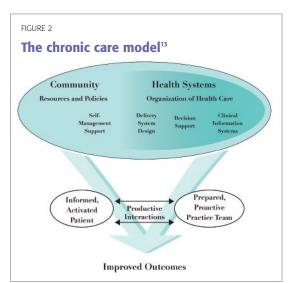
focuses on the prevention of foot complications and diabetic foot ulcers. Still, the success of peer-led programs is attributed to the leadership from and support of a person who has experienced the challenges of living with a similar condition, in this case diabetic neuropathy and its complications.^{10,11}

Our commitment to preventing diabetic foot ulcers

The CAWC is committed to reducing the number of diabetes-related foot ulcers and other potential neuropathic foot complications that can lead to lower-limb amputation. In 2010, the CAWC, in partnership with the Public Health Agency of Canada, launched the *Diabetes, Healthy Feet and You* interactive educational program and website for persons living with diabetes.

In Phase 1 of the program, a variety of selfmanagement educational tools were developed in collaboration with people with diabetes, with the aim of motivating people living with the disease to prevent diabetic foot ulcers. Some of the educational materials developed through this program have been translated into 17 languages. For more information, visit http://www.cawc.net/diabetesandhealthyfeet.

Phase 2 of the Diabetes, Healthy Feet and You initiative involves a series of peer-led self-management workshops that will empower people with diabetes to



"Neuropathy is like no other health indicator. There is no pain or discomfort. It is the absence of symptoms. That means our body's early-warning signals are useless. We have to think and not feel!" – Douglas Cowling; person with diabetes living with neuropathy

> understand and apply proper daily foot care practices. The overarching goal of the program is to train community leaders from each province and territory to facilitate community-based workshops in partnership with healthcare professionals, thereby empowering people living with diabetes to "discover and use their own innate abilities to gain mastery of their diabetes" and foot care.¹⁴



PEP Talk participants proudly display their certificates of learning.

PEP (Peer Education Program) Talk: Diabetes, Healthy Feet and You consists of workshops that are co-led by volunteer peer leaders who are living with diabetes and neuropathy and volunteer healthcare professionals committed to improving the lives of people with diabetes. The self-management program incorporates multiple educational strategies, including social activities, interactive presentations, goal setting, problem solving, group activities and other motivational strategies that empower and motivate participants to adopt an approach to preventative foot care.⁹

PEP Talk: Diabetes, Healthy Feet and You encourages people with diabetes and their family members to attend a self-management educational workshop. The program's aim is to influence positive behaviour change in participants by increasing their knowledge of the risk factors for foot ulcers. Peers leaders can also offer individuals the support and resources needed to prevent and treat foot ulcers, and link them to available community resources with the same focus.

Educational programs that help people with diabetes to recognize and manage foot complications in a timely fashion are the cornerstone of preventing diabetic foot ulcers and amputations.^{6,15} The challenge is that education alone may not always result in the necessary behaviour changes, particularly when people with diabetes may already have a loss of protective sensation. The *PEP Talk* program offers support to people with diabetes who are living without "the gift of pain." Peer leaders can share their experiences with the aim of educating other people with diabetes about: the hidden dangers of living with a lack of protective sensation; the risk of forming ulcerations; and the risk of potential ulcer complications that can lead to amputation. Program participants are more likely to reflect on the information that is shared in the program because they can truly say that the peer leader has walked in their shoes.


For more information on the *PEP Talk* program specifically, or diabetic foot health in general, visit www.diabetespeptalk.ca.

References


- 1. Brand P, Yancey P. Pain: The Gift Nobody Wants. Zondervan; 1993.
- Public Health Agency of Canada. Report from the National Diabetes Surveillance System: Diabetes in Canada, 2009. Ottawa, ON: Public Health Agency of Canada; 2009. Available at: www.phac-aspc.gc.ca/publicat/2009/ndssdic-snsddac-09/2eng.php. Accessed May 23, 2012.
- Dang CN, Boulton AJ. Changing perspectives in diabetic foot ulcer management. Int J Low Extrem Wounds. 2003;2:4-12.
- Canadian Diabetes Association. Building Competency in Diabetes Education: The Essentials. Toronto, ON: Canadian Diabetes Association; 2010.
- National Institute for Health and Clinical Excellence. NICE Clinical Guideline 119: Diabetic Foot – Inpatient Management of Diabetic Foot Problems. London, UK: National Institute for Health and Clinical Excellence; 2011. Available at: www.nice.org.uk/ guideline/CG119. Accessed May 23, 2012.
- Registered Nurses' Association of Ontario. Nursing Best Practice Guideline: Reducing Foot Complications for People with Diabetes. Toronto, ON: Registered Nurses' Association of Ontario; 2007.
- Dorresteijn JA, Kriegsman DM, Assendelft WJ, Valk GD. Patient education for preventing diabetic foot ulceration. Cochrane Database Syst Rev. 2010;5:CD001488.
- Registered Nurses' Association of Ontario. Strategies to Support Self-management in Chronic Conditions: Collaboration with Clients. Toronto, ON: Registered Nurses' Association of Ontario; 2010.
- Canadian Diabetes Association. Clinical practice guidelines for the management of diabetes in Canada. Can J Diabetes. 2008;31(Suppl. 1):S1-S201.
- 10. Heisler M. Self-management and clinical outcomes. *Diabetes* Spectr. 2007;20:214-220.
- 11. Fu D, Fu H, McGowan P, Shen Y, Zhu L, Yang H, et al. Implementation and quantitative evaluation of chronic disease self-management programme in Shanghai, China: Randomized controlled trial. *Bull World Health Organ.* 2003;81:174-182.
- 12. Improving Chronic Illness Care website. The Chronic Care Model. Available at: www.improvingchroniccare.org/index.php?p=Chronic +Care+Model&s=124. Accessed May 23, 2012.
- World Health Organization. Peer Support Programmes in Diabetes. Available at: www.who.int/diabetes/publications/Diabetes_final_ 13_6.pdf. Accessed May 23, 2012.
- 14. Funnell MM. Patient empowerment. Critical Care Nursing Q. 2004;27:201-204.
- Driver VR, Fabbi M, Lavery LA, Gibbons L. The costs of diabetic foot: The economic case for the limb salvage team. *J Vasc Surg.* 2010;52(3 Suppl.):S17-S22.



The dressing range to Eclypse all others!



Eclypse®



Eclypse Adherent®



Eclypse Adherent Sacral® Eclypse Boot®

Product	Size	Stock code	Pack size
Eclypse [®]	10cm x 10cm	CR3818	20
Eclypse ®	15cm x 15cm	CR3769	20
Eclypse®	20cm x 30cm	CR3743	20
Eclypse [®]	40cm x 60cm	CR3808	10
Eclypse Adherent®	10cm x 10cm	CR3881	10
Eclypse Adherent®	10cm x 20cm	CR3883	10
Eclypse Adherent®	15cm x 15cm	CR3863	10
Eclypse Adherent®	20cm x 30cm	CR3864	10
Eclypse Adherent Sacral®	17cm x 19cm	CR3985	10
Eclypse Adherent Sacral®	22cm x 23cm	CR3986	10
Eclypse Boot®	60cm x 70cm	CR4014	5



Ad ancis Medical www.advancis.co.uk

Contact: Beth Trewin VP Sales & Marketing btrewin@frems.ca 416-456-1477