

News in Wound Care

Events

Fall Conference

For the first time in three years, Wounds Canada was pleased to be able to offer an in-person conference. Turning #KnowledgeToAction, held October 14–16, took place at the Sheraton Hotel in Toronto, ON, in both live and virtual formats. A total of 270 in-person and 553 virtual delegates gathered this year to address the theme of how we can turn knowledge into action in the wound care community.

A huge thank you to all the conference delegates, speakers and moderators, as well as to our co-chairs, Virginie



Blanchette, Robyn Evans and Marlene Varga, whose expertise, leadership and collaborative spirit resulted in an informative and engaging event.

A special thank you to the Scientific Planning Committee:

- English language: Jeremy

 Caul, Sunita Coelho, John
 Hwang, David Keast,
 Bernadette Mitchell McDonald, Linda Moss, Laurie
 Parsons, Alan Rogers, Kelly Sair
 and Maria Weatherbee
- French language: Maryse
 Beaumier, Charles de Mestral,
 Joumana Fawaz, Luce
 Martineau and Jérôme Patry

Conference sessions featured expert speakers addressing important and timely topics over the course of three days. Highlights included sessions on Indigenous Cultural Safety, Hot Topics in Nutrition, Emotional Intelligence in Your Team Practice, and Wound Care and Harm Reduction for People Who Use Drugs. The session on Mental Health and Provider Burnout with Noha-Christine Guorgui and Giuseppe Papia provided support and resources for Canada's hard-working health-care providers.

Product booths and a sponsored wellness station by Saje gave attendees access to information about products and services available to health provid-

Here's what some attendees had to say:

"Overall, an amazing conference, with lots of helpful resources and information. A great set-up with polls, videos, interactive options, even for those who attended virtually. Good variety of topics!"

"The virtual platform was excellent. I feel that I have walked away from this conference with new insights, ideas and goals for patient care that you don't always receive from other conferences."

"Well organized. Enlightening lectures. Virtual hall well done."

"The detailed presentations were very helpful in illustrating different types of wounds, syndromes, and diseases that lead to skin breakdown. The presenters were succinct and engaging."

ers, patients and families.

The sessions are available on-demand on the conference platform for registrants.



Posters Shine at the Fall Conference

Congratulations to the poster winners:

- Best Abstract Award: 0021
 Increasing Pressure Injury
 Point Prevalence and Process
 Uptake and Action Planning in Continuing Care, by Marlene
 Varga and Charlene Brosinsky
- Judges' Choice Award:

 0013 COVID-19 and Hospital
 Acquired Pressure Injuries
 (HAPIs): A Systematic Review,
 by Adrienn Bourkas, Michele
 Zaman and R. Gary Sibbald
- People's Choice Award: 004
 Using Digital Technology to Facilitate Access to Wound Care Specialists in Times of COVID-19 Pandemic in Northwestern Ontario Communities, Canada, by Idevania Costa
- Best Oral Presentation: 0001
 The Status of Wound Care
 Research in Canada: A Scoping
 Review, by Michael Lee

Congratulations to 2022 Scholarship and Grant Winners

The 2022 scholarship and grant winners were announced at the fall conference. This year, scholarships were given in memory of beloved wound care community member Frank Berns.

- SHARP (Super Program #1) Scholarship: Nitin Aryal, Nurse Practitioner, Toronto, ON; Stephanie Jean, MD, Montreal, QC
- Scholarship for Unregulated Care Providers: Paula

- Blackmore, Personal Support Worker, Halifax, NS; Arlene Duculan, Home Support Worker, Yellowknife, NT
- Open Grant I: Jacob Damant, fourth-year biomedical engineering student, Edmonton, AB, for research on the development of an artificial intelligence-driven app for tracking wound healing in three dimensions

Pressure Injury Symposium: November 17, 2022

This one-day virtual event, hosted by co-chairs Stephanie Chadwick and Alan Rogers, coincided with Worldwide Pressure Injury Day. The event examined the risks and causes, along with the multidisciplinary comprehensive management, of pressure injuries, with presentations by dietitians, nurses, surgeons, physicians and physiatrists to encourage and facilitate the development of strategies, overcome barriers and improve patient outcomes. The conference platform provided innovative ways for participants to network in the lounge, win prizes through fun challenges and review the latest technology and products in the exhibit hall. There was an exciting line-up

of sessions with leading wound care experts to explore how to #StopThePressure, including:

- Negative Pressure Wound Therapy: Are You Ready for a Change of Perspective?
- How Do I ...? Panel Exploration of Challenging Pressure Injury-related Problems
- Infection Management: Tips, Tricks and Challenging Cases

The sessions will be available on-demand on the conference platform for registrants.

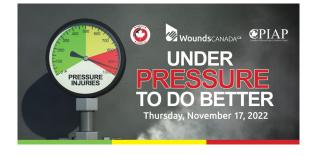
Wounds Canada Institute (WCI)

New Interdisciplinary Wound Care Champion Program

To help address the rising incidence of acute and hard-to-heal wounds, Wounds Canada and the Registered Nurses'
Association of Ontario (RNAO) are launching the Wound Care Champion Program (WCCP), designed to deliver foundational, evidence-informed, interdisciplinary wound education across all health sectors to front-line clinicians.

This comprehensive, robust and competency-based skin

health and wound education program is critical in helping to keep health-care professionals up-to-date on best practices and essential wound management skills, with online modules, skills labs, webinars, discussion forums and OSCE





(Objective Structured Clinical Examination) components.
Contact us at woundcarechampion@
woundscanada.ca to discuss how your team can benefit from this program. More information about the Wound Care



Wound Care Champion Program: An Innovation in Wound Education



Champion Program is available here.

Live Skills Workshops

In October, students attended the one-day hands-on Skills Lab for Local Wound Care for completion of the Best Practice Approach to Skin Health and Wound Management: Knowledge and Skills (A100NWS) program, held at the Sheraton Hotel in Toronto, ON.

Wounds Canada Institute faculty travelled to Edmonton and Calgary, AB, during November to deliver twoday skills labs for participants enrolled in the Holistic Approach to Diabetic Foot Offloading: Knowledge and Skills (A108MWS) program, under the auspices of the Kee Tas Kee Now Tribal Council.

For more information about these and other WCI programs, please visit the WCI website.



PluroGel®

Burn and Wound Dressing with concentrated surfactant (Micelle Matrix™) technology

- · Poloxamer 188 activates wound healing
- · Decreases inflammation & tissue damage¹
- · Improves blood flow after burn injury²
- Blocks adhesion of certain proteins to prevent microbial adhesion³



Medline develops innovative skin health products that can improve care outcomes.

IOPIEX
RODOPHON FRAM
ORESSING

ANTIACTIFICA

ANTIACTIFICA

B Management of the state of the stat

IoPlex®

Iodophor Foam Dressing IoPlex® with I-Plexomer™ technology is the world's only controlled release iodine foam dressing

- · Reduces bacterial burden within the wound dressing
- Effectively removes exudate and debris
- Released over 24 to 72 hours
- · Can be cut to shape of wound and stacked
- Demonstrated a 4 log or greater kill against MRSA in 5 min and P. aeruginosa in 30 min.⁴

'Curry DJ, Wright DA, Lee RE, Kang UJ, Frim DM, Surfactant poloxamer 188-related decreases in inflammation and tissue damage after experimental brain injury in rats. Journal Neruosurg 2004;101(1 Suppl): Accessed November 29, 2018.

Hunter RL, Luo AZ, Zhang R, Kozar RA, Moore FA, Poloxamer 188 inhibition of ischemia/reperfusion injury: evidence for a novel antiadhesive mechanism. Ann Clin Lab Sci. 2010;40(2):115-125.

*Birchenough SA, Rodeheaver GT, Morgan RF, Peirce SM, Katz AJ. Topical poloxamer-188 improves blood flow following thermal injury in rat mesenteric microvasculature. Annals of Plastic Surgery. Accessed November 29, 2018.

*Tharmalingam T, Ghebeh H. Wuerz T, Butler M, Pluronic enhances.

*Tharmalingam T, Ghebeh H, Wuerz T, Butler M. Pluronic enhances the robustness and reduces the cell attachment of mammalian cell: Mol Biotechnol 2008; 39(2):167–177. *Data on file.

Together, we can transform injured skin into healthy skin

Discover transformative solutions designed to stimulate tissue regeneration by visiting **Medline.ca** or contacting your Medline Representative today at **1-800-268-2848**



Research

Call to Participate in Our Pressure Injury COVID-19 Patient Experience Research Survey

The COVID-19 pandemic has drastically impacted how individuals access and receive skin and wound care services. Wounds Canada has committed to researching this topic in collaboration with Cape Breton University and Spinal Cord Injury (SCI) Ontario to assist in the identification of gaps in service and the development of educational and informational

resources for patients, caregivers and their families, as well as advocating to governments on their behalf.

We are seeking to understand the experiences of, and learn from, three groups:

- Individuals living with a pressure injury
- Individuals living with a pressure injury and a spinal cord injury
- Caregivers and family members caring for individuals with pressure injuries

If you are a health-care provider who works with individuals

living with a pressure injury

and/ or spinal cord
injury, please encourage them to participate by sharing the survey link. Their responses are greatly appreciated and vital in helping us better

understand how COVID-19 has affected their access to skin and wound care services. If you are a patient or caregiver with lived experience of pressure injury and/or spinal cord injury, please consider taking a few minutes to answer the survey. It should take only 12–15 minutes to complete.



Fewer goes further.

Get more with fewer steps for 3M™ Veraflo™ Therapy.

Fewer steps and commands. That's how the new 3M™ Smart Instill™ Feature transforms current manual processes, using automation to make it easy to initiate Veraflo Therapy. So, stop guessing on instillation fluid fill volumes. Use advanced technology to get more of the time you need, so you can give patients the care and attention they deserve.

Learn more about Veraflo Therapy with the Smart Instill Feature today.

Visit go.3m.com/SmartInstill to learn more.



- 1. Kim PJ, Attinger CE, Constantine T, et al. Negative pressure wound therapy with instillation: International consensus guidelines update. Int Wound J. 2020 Feb;17(1):174-186. doi: 10.1111/iwj.13254. Epub 2019 Oct 30.
- Gabriel A, Camardo M, O'Rorke E, Gold R, Kim PJ. Effects of Negative-Pressure Wound Therapy with Instillation versus Standard of Care in Multiple Wound Types: Systematic Literature Review and Meta-Analysis. Plast Reconstr Surg. 2021 Jan 1;147(1S-1):68S-76S. doi: 10.1097/PRS.0000000000007614. PMID: 33347065.

NOTE: Specific indications, contraindications, warnings, precautions, and safety information exist for these products and therapies. Please consult a clinician and product Instructions for Use prior to application. Rx only.

© 2022 3M. All rights reserved. 3M and the other marks shown are marks and/or registered marks, Unauthorized use prohibited, 3M marks used under license in Canada, 2209-24881 70-2013-1317-1.

Awareness and Advocacy

New Patient Journey Initiative Supplement Now Available


Wounds Canada is committed to prioritizing the voices and stories of the patient. The more diverse stories we can compile, the better equipped we are to do what we do best—advocate and educate about wound prevention and management.

The complete summary of Our Voices, Our Stories: A Patient Journey Initiative is now available on our website. Wounds Canada is proud to showcase the many patient and caregiver stories of navigating life with wounds that emerged at our first-ever Patient Journey Conference in June, 2022.

Wounds Canada partnered with Lakehead University to host this national exchange focused on the patient experience and journey through wound care in Canada. This initiative was led by Idevania Costa of Lakehead University's School of Nursing, in collaboration with Michelle Spadoni (Lakehead University

School of Nursing), Catherine Phillips (Lakehead University School of Social Work), Pilar Camargo Plazas (Queens **University School** of Nursing) and Mariam Botros (Wounds Canada).

The full supplement can be accessed at Our Voices, Our Stories: A Patient Journey Initiative.



Raising Awareness for Worldwide Pressure Injury Day

Wounds Canada was pleased to join the global campaign to increase awareness about the

importance of preventing pressure injuries, which was led by the National Pressure Injury Advisory Panel (NPIAP). To support this initiative, the NPIAP developed an extensive media materials package, appropriate for all health-care settings and organizations. Wounds Canada raised awareness on social media throughout November and, specifically, on the 17th— Worldwide Pressure Injury Prevention Day—with our advocacy partners, including patient advocate Linda Moss, based in Ontario, and Marlene

Varga from
Covenant
Health in
Alberta. We
shared our
popular
resources
to support
education
of healthcare providers,

patients, care partners, policy makers and the general public. These included the Best **Practice Recommendations** and the Care at Home and DIY Health series. We also highlighted the importance of the patient voice by sharing our pressure injury-related patient stories from the Our Voices, Our Stories campaign. People were encouraged to share their own stories of what they're doing to prevent pressure injuries with us on social media, and we were pleased to highlight many members of the wound care community advocating to

#StopThePressure in photos and videos from our recent fall conference.

Read Pressure Injuries: The Problem and the Solution for more information on this important issue, and check out our Worldwide Pressure Injury Prevention Day page to start planning for next year.

Recognizing #WorldDiabetesDay at Wounds Canada

Wounds Canada was an active participant on November 14,

2022, in the world's largest dia-

betes awareness campaign to raise awareness about diabetes as a critical global health issue, along with our partners in awareness, D-Foot International and The Canadian Podiatric Medical Association. The

theme for World Diabetes
Day for 2021–2023 is Access to
Diabetes Care, with the specific
theme for 2022 being Education
to Protect Tomorrow, which resonates with Wounds Canada's
emphasis on prevention and
the sharing of resources for prevention and education. Check
out worlddiabetesday.org for an
extensive media materials package and resources.

During the campaign we encouraged participants to do the following activities to engage and amplify our messages:

 Follow Wounds Canada's awareness campaigns on Twitter, Instagram, Facebook and LinkedIn and sharing our messages and important prevention resources throughout the month of November

- Use the hashtags
 #WorldDiabetesDay,
 #EducationForTomorrow and
 #ActAgainstAmputation to
 post their own awareness
 message and join the global
 conversation
- Check out Wounds Canada's Diabetic Foot Ulcer page for key resources to share.
- Download free resources, including posters and fact sheets to spread the word.
- Share their diabetes story as a patient, caregiver or healthcare provider on social media and through our online submission portals: Patient/ Caregiver Stories and Healthcare Provider Stories.
- Find out what's happening around the globe in the area of diabetic foot and limb preservation by joining the free program Crusade against lower limb amputations.

In the News

On October 25, 2022, Director of the Wounds Canada Institute Crystal McCallum was featured on a CTV segment highlighting the issue of preventable pressure injuries in Canadian hospitals. For more on this story and to watch a video of McCallum's interview, please visit www. ctvnews.ca/health/bedsores-becoming-more-common-in-canadian-hospitals-data-1.6123792.

The Wound Care Pathway

Your 5 step guide to wound healing

Follow us on LinkedIn to learn more: https://www.linkedin.com/company/coloplast

Developed by clinicians for clinicians



New Faces at Wounds Canada

We're growing! Wounds Canada has added three new members to our team.

Wounds Canada is pleased to announce the appoint-

ment of **Ian Corks** as Major Publications Editor. He has extensive experience in the Canadian medical publishing environ-

ment, including
15 years as Executive
Editor of Elsevier Canada,
where his responsibilities
included the Canadian
Journal of Cardiology, the
Canadian Journal of Diabetes

and the Canadian Journal of Ophthalmology. He will be serving as Editor of Wound Care Canada, Limb Preservation in Canada and the Best Practice Recommendations (BPR) documents. He replaces Sue Rosenthal, who is sliding into retirement.

Doug Beemer joins us as Education Manager for the Wound Care Champion Program. He is a critical care Registered Nurse by background who has

worked in the private sector for over 25 years. He has

held various
sales and product management
roles and has

come out of retirement to join the Wounds Canada team.

Zahra Haider has

become our new Communications & Administrative Co-ordinator, She is responsible for scheduling meetings, assisting with small projects, creating and disseminating social media content and front-end website maintenance and design. She embraces outside-the-box thinking, innovation, sustainability and conscientiousness. She has a double major in Anthropology and Gender & Women's Studies from York University.



Kendall™ Silicone Bordered 5-Layer Foam Dressing

Improved 5-layer design for better performance

Proven to protect¹, designed for comfort

Effective wound management is critical for your patients. Our new generation Cardinal Health™ Kendall™ Silicone Bordered 5-Layer Foam Dressing delivers an innovative design with improved adhesion and absorbency in a thinner, more flexible dressing.

1 - Highly breathable film

Porous film acts as a waterproof barrier to seal out microbes and contamination while still allowing for airflow.

2 - Super absorbent layer

Polyacrylate compound absorbs exudate and locks it away from the skin surface, even under pressure. The thin, flexible, and pliable core reduces wound bed friction and maximizes wear time.

3 - Transfer layer

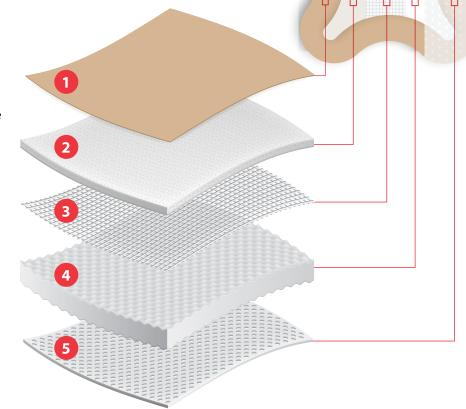
Directs fluid and exudate into the super absorbent layer, facilitating an optimal moist wound healing environment.

4 - Foam layer

Highly absorbent polyurethane foam allows vertical absorption and transfer of exudate to minimize pooling in the wound bed.

5 - Gentle silicone adhesive

Provides longer patient wear time and minimizes trauma upon removal.





Experience the next generation of wound care.

Shop our Kendall™ Silicone Bordered 5-Layer Foam Dressing

shop.cardinalhealth.ca

For more information, please contact your Cardinal Health sales representative.

References

 Padula WV. Effectiveness and Value of Prophylactic 5-Layer Foam Sacral Dressings to Prevent Hospital-Acquired Pressure Injuries in Acute Care Hospitals: An Observational Cohort Study. J Wound Ostomy Continence Nurs. 2017;44(5):413-419.

© 2021 Cardinal Health Canada. All Rights Reserved. CARDINAL HEALTH, the Cardinal Health LOGO, ESSENTIAL TO CARE and KENDALL are trademarks of Cardinal Health and may be registered in the US and/or in other countries. All other trademarks are the property of their respective owners. Lit. No. 21-119 - A (11/2022)

